


# **GARTEC HOME**

Gartec was founded with a clear aim, to become the leader in platform lift solutions with a hassle-free experience, making buildings more accessible, opening up possibilities and options for users. One of our key objectives is to use our expertise and knowledge so that we can deliver exceptional service. The use of well-designed lift products has led us to shape the industry and become an award-winning business.



With over 25 years history and industry knowledge we provide an easy experience, every time. Our purpose is to provide the right solution to our customers, helping people to live better. Our reliability and consistency is what makes us a popular choice for platform lift products and we always look at ways to continuously improve to support our customers needs.





# **GARTEC SERVICE**

Gartec Home offer an extensive service, from the very beginning where we can help with design, size and lift options suited to your home, through to installation. Once installation takes place you will be given a full handover and training on how to use the lift, including an information pack. We are always here if you need anything.

This extends to after care too. We have a nationwide network of trained and experienced service engineers who can maintain our domestic lifts, giving you peace of mind.

#### **HOME SERVICING**

We have a number of service plans suited to every budget offering support, spare parts and engineer visits. Please contact sales@gartec.com to enquire about our full range of service plans. All home lifts installed by Gartec Home undergo extensive home safety checks and are fully compliant with industry standards. Regular maintenance can ensure a long life and a safe operation of the lift. It is therfore recommended that you have at least two professional lift servicing visits every year.

The benefits of having a service plan includes; out of hours emergency assistance phoneline access, priority response for call outs, discounted parts and additional visits for all lifts with an active maintenance agreement.



# **FEATURES**

The controls on the Aritco HomeLift have been carefully selected to enhance the luxury feel and stylish finish, whilst being easy and comfortable to use.

From the landing, a small illuminated button opens the doors with a smooth motion. Inside the circular dial controller lets you select a floor and begin your journey. All beautifully lit, the HomeLift is the perfect combination of style and functionality.

#### **KEY FEATURES**

- Design, sizes and options tailored for private homes
- DesignWall a backlit wall with selected art from prominent Scandinavian designers
- DesignLight with state-of-the-art lighting which you can control via the SmartLift app
- The lift is operated via a unique solution, a steering wheel called the SmartControl
- Equipped with our SmartSafety system, with safety features to meet all situations that can occur in a home, as well as to prevent accidents

# **CONTROL PANEL**





# **FINISHES**

Each home consists of colour schemes, trends and finishes, Gartec Home offer a number of finishes to match your home aesthetic. Our offering consists of; glass or solid walls, clear or tinted glazing, a broad colour palette, along with the placement of doors. The walls, frames and doors can be painted different colours to match your personal style. Our online configurator allows you to build your lift, so you can easily see how your lift will look (visit gartechome.com).

### **WALLS & DOORS**

As standard, the lift is painted in Traffic White (RAL 9016). The whole lift or doors only can be painted in alternative colour (listed below).



#### **FLOORING**

The flooring options available (listed below) have been selected to complement paint finishes and the DesignWall<sup>TM</sup>. If an alternative is preferred to match a home interior this can be discussed at the selection stage.



# **FINISHES**

# DESIGNWALL ™

The DesignWall is a key feature of the Home Lift, tailoring each lift to the style of your home. In addition to the white DesignWall, the following patterns and pictures are available as options. Gartec Home can also provide advice and ideas on using your own print, pattern or photograph for the back wall.



ORIENTALIC BY ALEXANDER LERVIK



PINK BY LOTTA INGMAN



ORANGE BY LOTTA INGMAN




















gartechome.com

# **HOW THE LIFT WORKS**

Platform lifts are a simple and safe way to travel between floors. Gartec Home lifts are completely contained within their own shaft. They operate using our patented screw and nut technology driving the platform with a reliable, quiet & efficient motor. Two guide rails run from top to bottom on the back of the lift. The platform is connected to the guide rails ensuring a smooth ride is provided. There is no requirement for hydraulic oil, a pump box or a separate machine room which can make it a more cost effective solution.

#### **EMERGENCY BATTERY LOWERING**

A secondary motor is fitted to the lift and connected to a battery. In the event of a power failure the lift switches to battery operation and allows the user to return to the floor below and exit the lift without any external assistance. From outside the lift it can be driven up or down via the small external control box.

## **SCREW & NUT TECHNOLOGY**



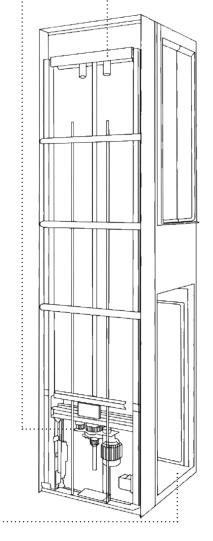
Our patented screw and nut technology drives the lift up and down. A threaded bar runs up the back of the platform to the top of the shaft and a nut which is attached to the platform, is driven up and down by a quiet and reliable motor.

Automatic lubrication of the screw is included as standard. It is connected to a sensor and timer, so an indicator advises when levels are running low.

# **PLATFORM & TRAVEL**



The platform that you stand on and the DesignWall are the only parts that move as you travel up and down. The walls are static, and you see these move past as you travel. To start moving, you hold down the button on the control panel. When you let go, the lift stops moving, meaning you can change direction mid-travel. Around the perimeter of the platform is a safety edge which stops the lift from moving when pressed down due to an obstruction.



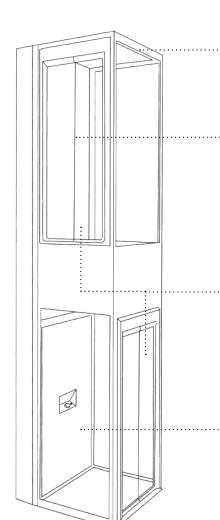
# **TECHNICAL DETAILS**

The technical specifications for the Gartec HomeLift (AHL) are listed below. We take approximately 2-3 days to install the lift using a modular system, which means no building works or scaffolding on site. If you need more information, please contact us.

### **TECHNICAL INFORMATION**

### **MEASUREMENTS**

Type of Lift	Gartec HomeLift intended for installation in private homes	Travel Height	250 - 15,000mm
Technical Compliance	European Machine Directive 2006/42/EC, European Standard EN81-41	Top Height	Minimum 2225mm
Drive System	Screw & Nut System	No. of floors	2 to 6 floors
Installation Environment	Internal	Call Button Controls	One touch operation
Installation	Recess installation pit: 40mm below floor Install direct on floor: 40mm ramp	Carrier Control Panel	Hold to run (continuous pressure)
Rated Speed	Max 0.15m/s	Carrier Sizes & Rated Load	S5 600 x 830mm 250kg / 2 person S8 1000 x 830mm 250kg / 3 person S9 1100 x 830mm 250kg / 3 person S12 1000 x 1200mm 300kg / 4 person S15 1100 x 1400mm 400kg / 5 person
Power Source	1ph 230V 20A		



# .... LIFT COLOUR

The shaft panels and doors come in white (RAL 9016) as standard.

### DESIGNLIGHT™

Change the colour and brightness of the lift lights to suit your mood via the SmartLift app on your mobile or tablet.

#### **LIFT WALLS**

Choose between either glass or solid panels.

#### **DOORS**

Doors are fitted in the lift walls on each floor. The doors are double doors (two leaves with a central opening). The door leaves are made of glass with painted profiles. The doors automatically open and close and are fitted with small sensors to detect obstruction.

#### **CARRIER & CONTROL PANEL**

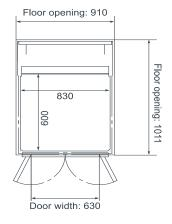
The carrier consists of a L-shaped platform and a DesignWall that moves up and down when you travel in the lift. The lift is controlled from the panel in the middle of the DesignWall. By turning and pushing the unique SmartControl on the panel, you choose the floor and start the journey.

gartechome.com 12

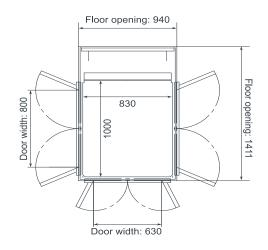
# **DIMENSIONS**

Our 5 platform sizes are shown below with a range of layouts. Please enquire for a specific drawing, we will provide one free of charge as part of our design service.

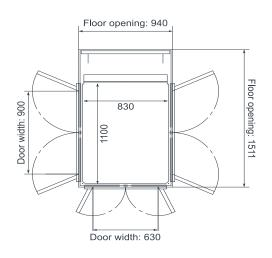
**S5** 



S8

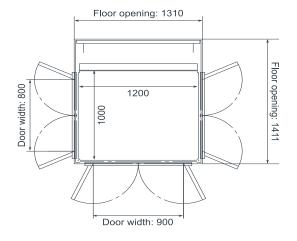


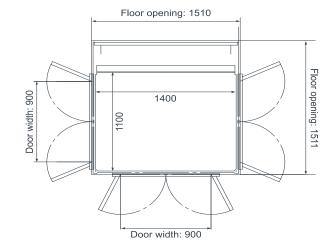




S12

S15





# **OVERVIEW**

### **TOP HEIGHT**

Minimum 2225 to 3000mm

# **WARRANTY**

Gartec HomeLift (AHL) comes with a 24 months warranty. The screw and nut assembly has a 10 year warranty

### TYPE OF LIFT

Home lift intended for installation in private homes.

# **RATED SPEED**

Max 0.15m/s

# TRAVEL HEIGHT

250 - 15,000mm

### **TECHNICAL COMPLIANCE**

European Machine directive 2006/42 EC, European standard EN 81-41

## **DRIVE SYSTEM**

Scew / nut system

## NUMBER OF FLOORS

2 to 6 floors

# **CONTROL PANEL**

Hold to run - pressure and hold



